

PIEDMONT INTERNATIONAL UNIVERSITY

2018-2019 Fact Book

Contents

| About Piedmont International University | 3 |
|--|-----|
| Philosophy Statement | 3 |
| Mission Statement | 3 |
| Vision Statement | 3 |
| History of Piedmont International University | 4 |
| Presidential Leadership | 4 |
| PIU Board of Trustees | 5 |
| Administration | 6 |
| Total Enrollment | 7 |
| Total Credit Hours | 8 |
| Enrollment by Degree Level | 9 |
| Enrollment by Gender | |
| Enrollment by Ethnicity | .11 |
| Price per Credit Hour | .12 |
| Fall 2018 Enrollment by Gender | 13 |
| Fall 2018 Enrollment by Age | .14 |

| Fall 2018 Enrollment by Degree | 15 |
|--|----|
| Headcount by Degree | 16 |
| 2018-2019 Credit Hours by Degree Level | 17 |
| Degrees Conferred | 18 |
| Degrees Conferred 2018-2019 | 19 |
| Degrees Conferred by Gender and Age | 20 |



About Piedmont International University

Philosophy Statement

We exist for the glory of God, recognize the preeminence of Jesus Christ, operate under biblical authority, adhere to our statement of faith, emphasize the priority of the local church, and practice Christian virtues.

Mission Statement

Piedmont International University is an established provider of quality, Bible-centered higher. Love for God and students drives our passion to graduate men and women who are thoroughly equipped to be successful leaders who obey the Great Commandment, fulfill the Great Commission, and live abundant lives for the glory of God.

Vision Statement

We will grow in influence to become an internationally recognized leader in innovative, Bible-centered higher education for effective ministry in a constantly changing world.



History of Piedmont International University

Piedmont is a testimony to the vision and great leadership of Dr. Charles H. Stevens, pastor of Salem Baptist Church in Winston-Salem (1925-28; 1933-72). Dr. Stevens, a man of fervent love for the Bible, was long noted as a "walking Bible" and a pastor with a passion "to teach the Scriptures as they are to men as they are." It was this intense desire to share the Word of God that led him to lay the foundations of what was to become Piedmont International University.

In 1945, Dr. Stevens established the Piedmont Bible Institute to accommodate returning war veterans eager to begin long-delayed Bible studies. In response to the recommendation of mission boards and leaders in the field of Christian Education, the Bible Institute enlarged its faculty and expanded its curriculum to include a Bible College in the spring of 1948.

Dr. Donald K. Drake became the second president in 1970. Under his leadership, the school added a missionary aviation program to train and prepare missionaries to carry out the great commission through the use of airplanes.

In 1987, Dr. Howard Wilburn became the third president of Piedmont. Thanks to Dr. Wilburn's leadership, Piedmont received accreditation through the Transnational Association of Christian Colleges and Schools (TRACS). Dr. Wilburn expanded the ministry of Piedmont by establishing a graduate division and adding branch campuses in Bangladesh and Egypt.

Dr. Charles Petitt was inaugurated as president of Piedmont Baptist College in 2002. Under the leadership of Dr. Petitt, Piedmont has merged with five other institutions: Spurgeon Baptist Bible College, Atlantic Baptist Bible College, Tennessee Temple University, Southeastern Bible College, and John Wesley University.

Presidential Leadership



Dr. Charles H. **Stevens (Founder)** 1945-1969



Dr. Donald K. Drake

1970-1986



Dr. Howard Wilburn

1987-2001



Dr. Charles Petitt

2002-Present

These mergers resulted in the creation of Piedmont's Spurgeon School of Online Education, the Atlantic Scholarship for Ministry Training, Temple Baptist Seminary, a Smart Efficient Blended Campus in Alabama, and the John Wesley School of Leadership. In 2012, Piedmont changed its name to Piedmont International University; the university is composed of the Bowman School of Bible and Theology, the Alford School of Ministry, the Moore School of Education, the Patterson School of Business, the John Wesley School of Leadership, and the School of Arts and Sciences.

PIU Board of Trustees

Officers

- Shahn Wilburn, Chairman
- Rick Speas, Vice Chairman

Members

- Nancye Alloway
- Dennis Bishop
- Karolyn Chapman
- **Jason Copland**
- Brian Cockram
- Alan Cox
- Tony Crisp
- Carl Deaton
- Stu Epperson, Jr.
- Jim Hammond

- Mike Hand
- E.C. Haskell
- Mark Jackson
- Ternae Jordan
- David Leavell
- Alex McFarland
- Mark Miller
- Arrell Moore
- **Dennis Nunn**
- V.W. Peters

- Herb Rawlings
- Phil Smith
- Lee Stackhouse
- Cindy Steele
- Mark Steele
- Cletis Titus
- Abie Williams
- **Christie Williams**

Administration



Dr. Charles Petitt President

In 2002, Dr. Petitt was inaugurated as the president of Piedmont International University in Winston Salem, NC. Under his leadership the University has enjoyed enrollment growth of over 250%, added a variety of undergraduate and graduate degree programs, and launched numerous online education and hybrid options.



Dr. Beth Ashburn **Provost**

Dr. Beth Ashburn was introduced to Piedmont in 1970 when her father was inaugurated as president of the college. She later joined Piedmont as a professor, and her role has evolved into Chairperson of the General Education Division, Dean of Academics, Vice President of Academics and, since 2009, Provost.



Dr. Steve Condon Chancellor

Dr. Condon received his education at Boston College, Florida State University, The University of Alabama, The University of Mississippi, and Harvard University. Prior to accepting the Chancellor's position at Piedmont International University, Dr. Condon served as the President of Tennessee Wesleyan and John Wesley Universities for ten years.



Dr. Sandeep Gopalan **Executive Vice President**

Dr. Gopalan earned his B.C.L. and D.Phil. Degrees at Oxford, where he was a Rhodes Scholar. He has worked as an investment banker on Wall Street and as a lawyer in California. Additionally, he taught law in the United Kingdom and Australia before joining PIU as the Executive Vice President for Academic Affairs and the Dean of the Patterson School of Business.



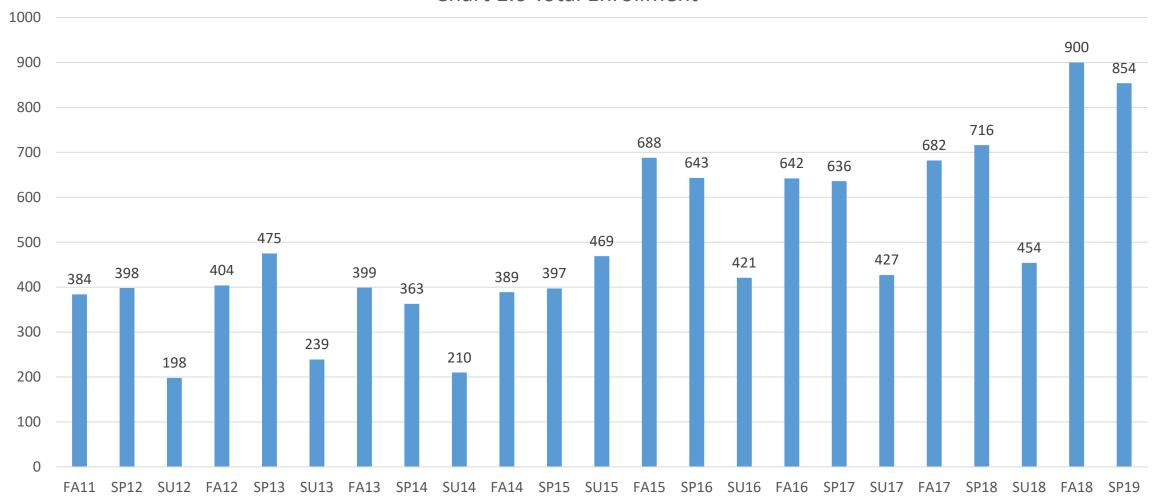
Mr. Chris Ronk Chief Financial Officer

After graduating from Virginia Tech in 2000, Mr. Ronk accepted a full-time position at Piedmont International University where he served nine years as Piedmont's Controller and Director of Business. In addition to his fulltime responsibilities at Piedmont, Mr. Ronk has served in various youth leadership roles for churches in NC, AR, and VA.

Total Enrollment

Chart 1.0 shows total enrollment by semester since Fall 2011.

Chart 1.0 Total Enrollment

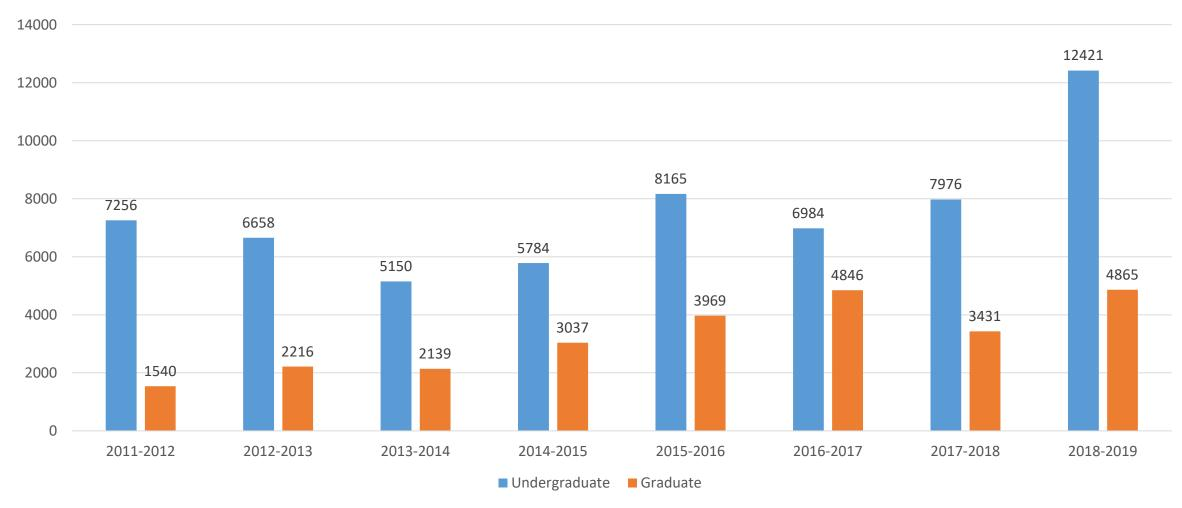




Total Credit Hours

Chart 2.0 shows total credit hours per 12-month cycle since the 2011-2012 academic year.

Chart 2.0 Total Credit Hours

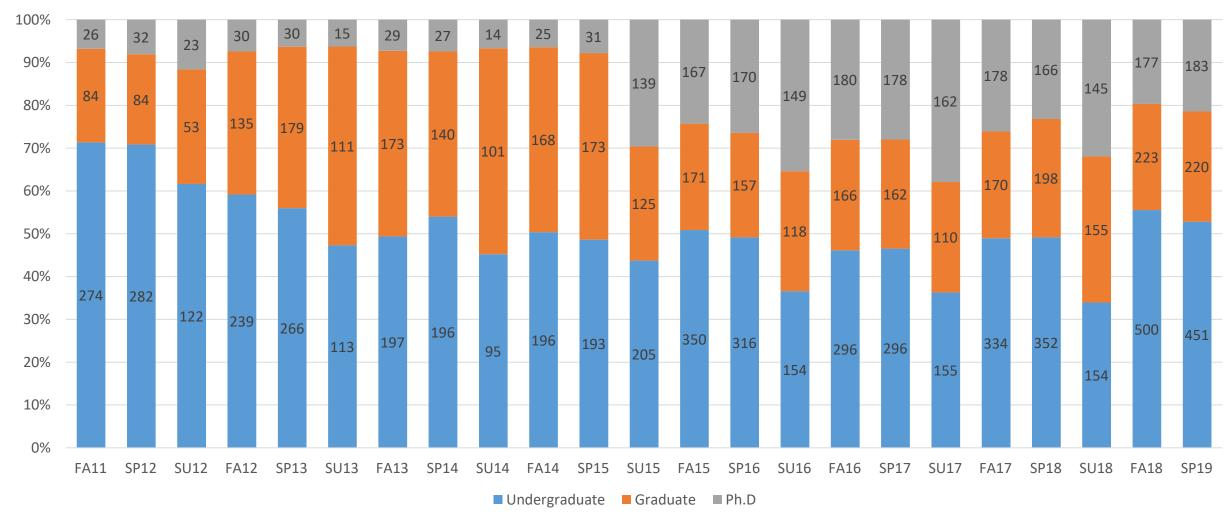




Enrollment by Degree Level

Chart 3.0 shows the number and percent of enrollment by degree level since fall 2011.

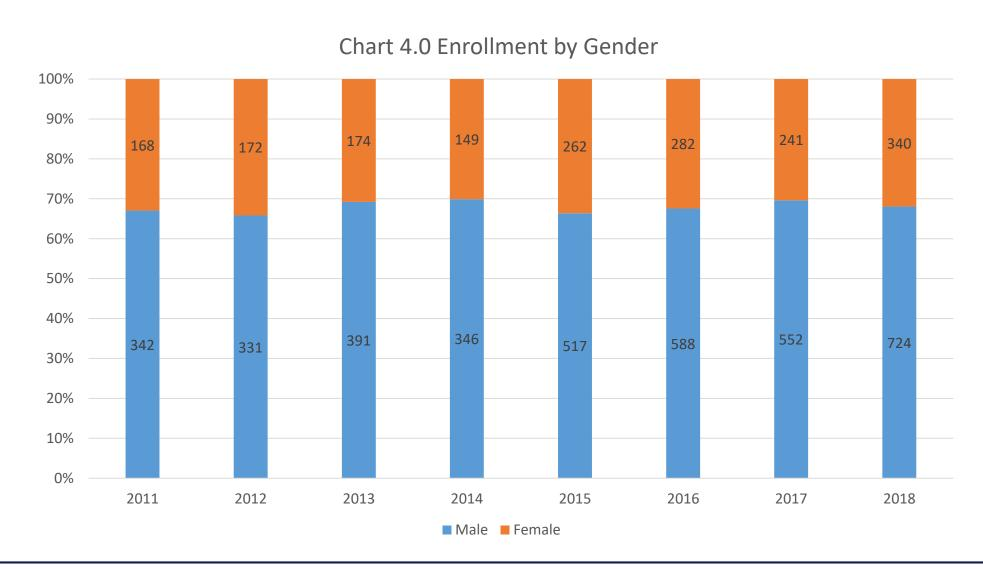
Chart 3.0 Enrollment by Degree Level





Enrollment by Gender

Chart 4.0 shows the number and percent of students by gender since 2011.





Enrollment by Ethnicity

Chart 5.0 shows the number and percent of students by ethnicity since 2011.

Chart 5.0 Enrollment by Ethnicity 100% 90% 80% 70% 60% 50% 40% 30% 20% 10% 0% 2011 2012 2013 2014 2015 2016 2017 ■ American Indian or Alaska Native ■ Black or African American ■ Hispanic ■ Native Hawaiian ■ Race/ethnicity unknown ■ Nonresident Alien ■ White ■ Two or more ethnicities



Price per Credit Hour

Chart 6.0 shows price per credit hour from fall 2014 to spring 2019.

2014-2015

■ Undergraduate Full-Time

2015-2016

Chart 6.0 Price Per Credit Hour 500 460 450 450 450 450 450 400 340 340 350 325 325 310 295 295 295 295 295 295 295 295 295 300 250 200 150 100 50 0

2016-2017

■ Undergraduate Part Time

2017-2018

■ Master's Programs

PIEDMONT INTERNATIONAL UNIVERSIT

Doctoral Programs

2018-2019

Fall 2017 Enrollment by Gender

Chart 7.1 shows enrollment by gender for fall 2018.

Chart 7.1 Enrollment by Gender 2018

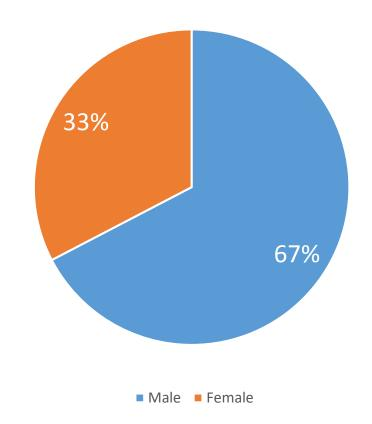
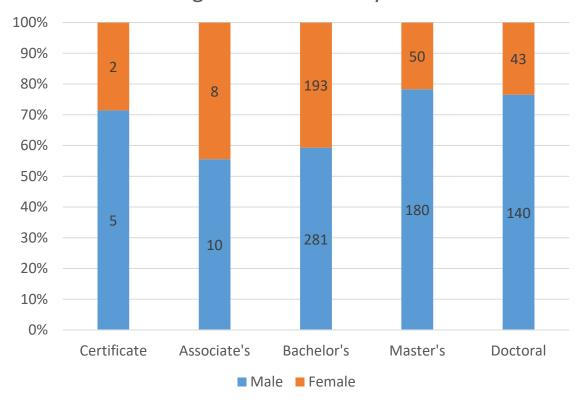


Chart 7.2 shows degree enrollment by gender for fall 2018.

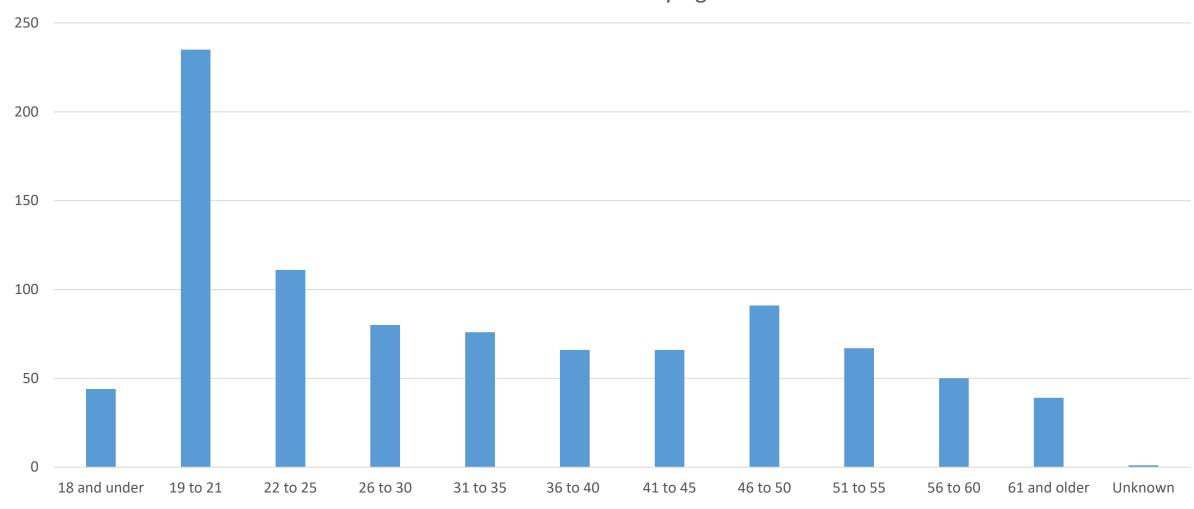
Chart 7.2 Degree Enrollment by Gender 2018



Fall 2017 Enrollment by Age

Chart 8.0 shows fall 2018 enrollment by age.

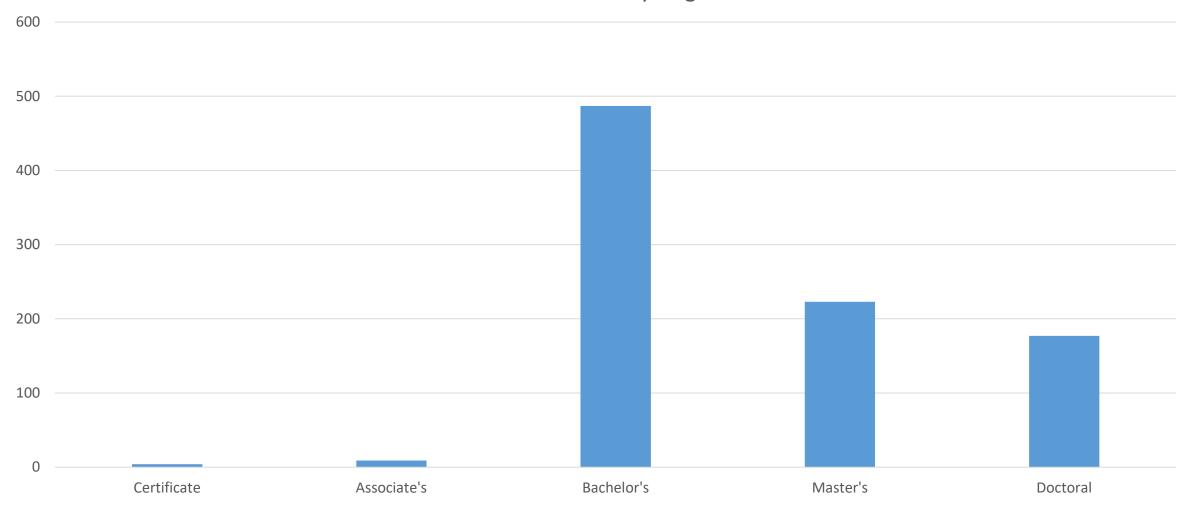
Chart 8.0 Enrollment by Age 2018



Fall 2017 Enrollment by Degree

Chart 9.0 shows enrollment by degree for fall 2018.



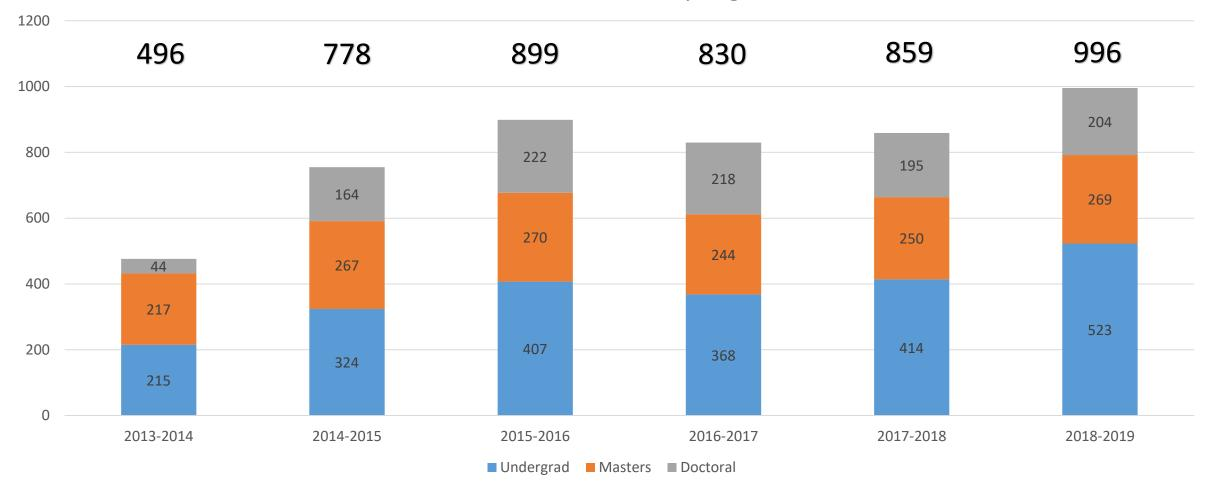




Headcount by Degree

Chart 10.0 shows enrollment by degree since the 2013-2014 school year.

Chart 10.0 Headcount by Degree



2017 -2018 Credit Hours by Degree Level

Chart 11.0 shows credit hours by degree level in the 2018-2019 school year.

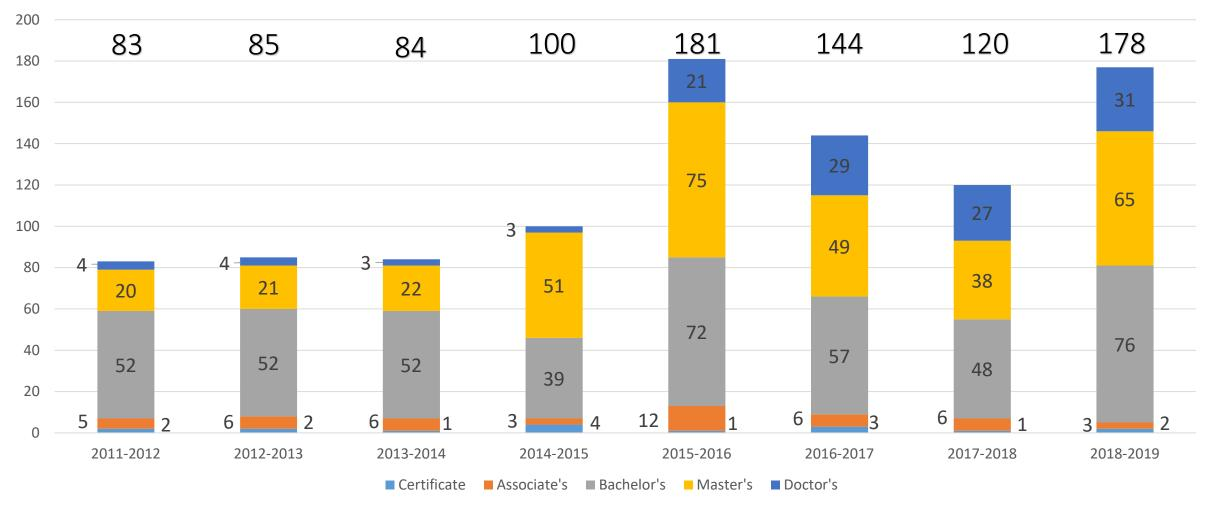
Chart 11.0 Credit Hours by Degree Level 2018-2019 Fall 2018 Spring 2019 ■ Undergrad Main ■ Master's ■ Doctoral



Degrees Conferred

Chart 12.0 shows degrees conferred from the 2011-2012 to the 2018-2019 school years.

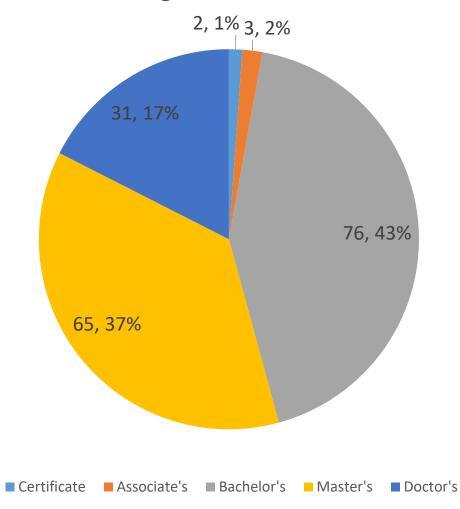
Chart 12.0 Degrees Conferred



Degrees Conferred 2017-2018

Chart 13.0 shows degrees conferred in the 2018-2019 school year.

Chart 13.0 Degrees Conferred 2018-2019





Degrees Conferred by Gender and Age

Charts 14.1 and 14.2 show degrees conferred in the 2018-2019 school year by gender and age.

